Objection/Response to Motion for Relief from Stay & Notice of Hearing Thereon

Table of Contents

Introduction	2
Required Forms	2
LBF 721: Notice of hearing	2
LBF 720.80: Objection/response form	2
Filing Procedures	3
Filing Procedures with Screenshots	4

Page 1 of 7

Objection/Response to Motion for Relief from Stay & Notice of Hearing Thereon

Introduction

This document contains filing procedures for e-filing objections or responses to motions for relief from stay in chapter 7 and chapter 13 cases and the notices of hearings thereon that must accompany such objections or responses.

See <u>Local Bankruptcy Form (LBF) 720.5</u>, *Procedures re: Motions for Relief from Stay*, for more information.

Required Forms

Objections/responses to motions for relief from stay must be filed on the following forms in the following order as a single PDF document:

- LBF 721, Notice of Hearing on Motion for Relief from Debtor's Automatic Stay in a Chapter 7/13 Case, and/or Codebtor's Stay in a Chapter 13 Case
- LBF 720.80, Chapter 7/13 Motion for Relief from Debtor/Chapter 13 Codebtor Stay

See below for information on completing each form.

LBF 721: Notice of hearing

Before filing the objection/response, go to the Ch. 7/13 Relief From Stay Hearing page on the court's website.¹

Use the first hearing date on this page that is at least six calendar days after the objection will be filed to complete the hearing date and time sections of the form.

LBF 720.80: Objection/response form

A motion for relief from stay must be filed on LBF 720.80. To file an objection to the motion, complete the "**OBJECTION**" sections for each applicable part.

For example, when objecting to a relief from codebtor stay request which is included in the form at part 4, enter the grounds for objection here:

¹ www.orb.uscourts.gov

4. Request for Relief from Codebtor Stay (Chapter 13 only)	
a.	, whose address is
	, is a codebtor on the obligation described above, but is not a
	debtor in this bankruptcy.
b.	Movant should be granted relief from the codebtor stay because (<i>check all that apply</i>): codebtor received the consideration for the claim held by movant debtor's plan does not propose to pay movant's claim in full movant's interest would be irreparably harmed by continuation of the codebtor stay as a result of the default(s) described above because:
	ECTION (Identify any disputed items and specify the pertinent facts) (to be completed by
	her Partinent Information (To be completed by regreat, if applicable):

E-Filing Instructions

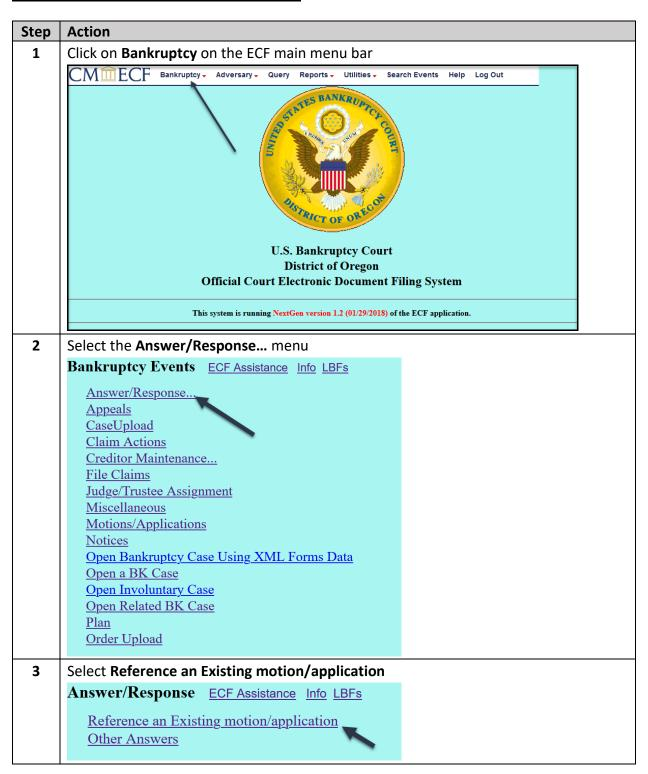
Step	Action
1	Click on Bankruptcy on the ECF main menu bar
2	Select the Answer/Response menu
3	Select Reference an Existing motion/application
4	Enter case number in YY-XXXXX format
5	Select the Objection and Ntc of Hearing Re: Relief from Stay [LBF 721-12/1/19, 720.80-12/1/19, 1220.5-12/18/06] event
6	Select or add ² represented party
7	Review the instructional messages and proceed (use the in-event <u>link</u> to find available hearing times if a hearing date has not already been selected)
8	 Select the hearing from the Please select from the following hearings drop-down list³ (the "Chambers Presets" link will bring up a list of hearings for each judge) When selecting the hearing from the dropdown, be sure to select the RFS hearing for the correct date and time Check the box for the relief from stay motion to which the objection relates
9	Click Browse button to attach the following documents as a single PDF in the following order: • LBF 721 (notice of hearing) • LBF 720.80 (objection/response)
10	Modify docket text with drop-down box as appropriate
11	Review docket text and submit

Page 3 of 7

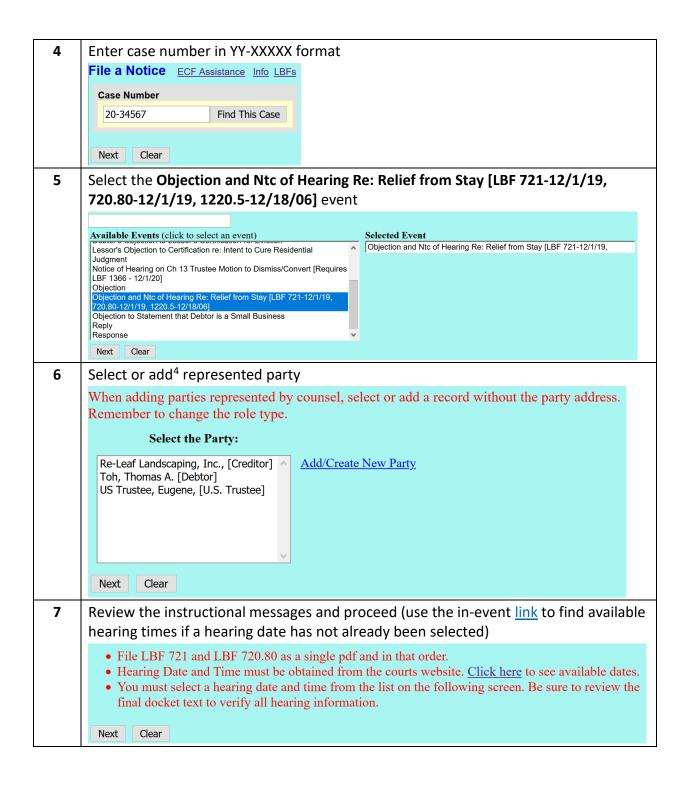
² See separate <u>ECF Filing Basics</u> procedures for instructions on adding parties.

³ This will auto-fill the "Date," "Hearing Time," and "Location" fields below.

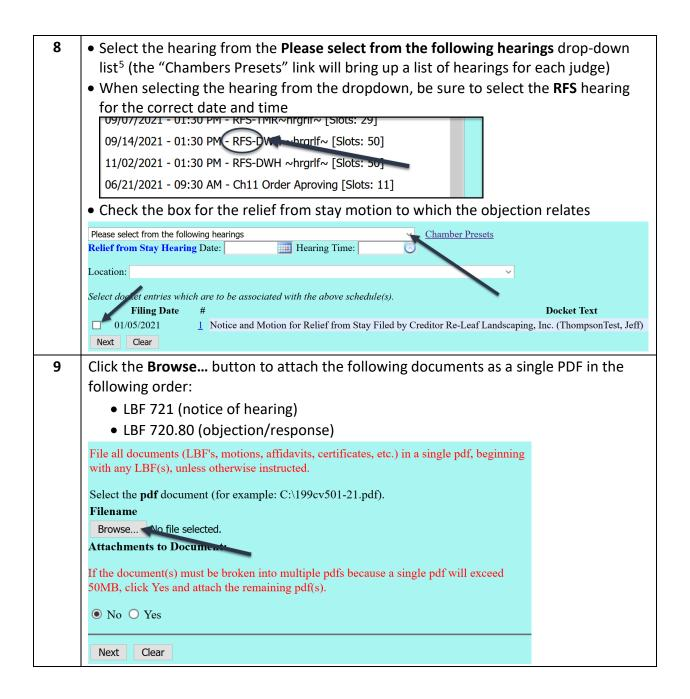
E-Filing Instructions with Screenshots



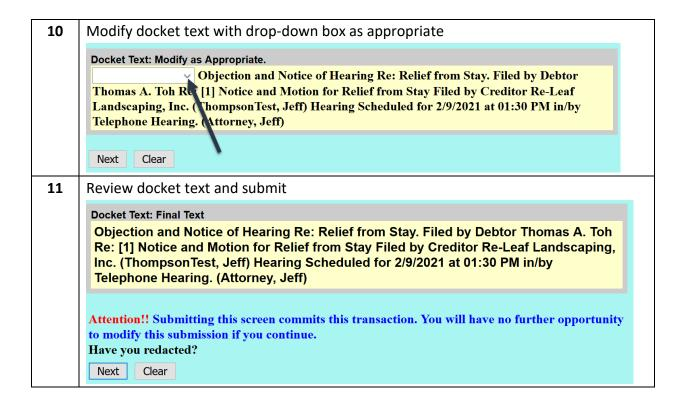
Page 4 of 7



⁴ See separate <u>ECF Filing Basics</u> procedures for instructions on adding parties.



Page 6 of 7



Page 7 of 7